THE ROALD DAHL FG LESSON PLANS Į STEVEN SPIELBERG Illustrated by Quentin Blake

EXPLORE THE MARVELLOUS THEMES OF:

- FRIENDSHIP • DREAMS
- BELIEVING
- These read-along resources include extracts, Literacy and PSHE learning objectives, lesson plans and fun activity sheets!


llustrations © Quentin Blake







LETTER TO TEACHERS




DEAR ALL FANTASTIC TEACHERS,

Thank you for choosing these **OFFICIALLY PHIZZ-WHIZZING** lesson plans for **Roald Dahl's The BFG**. This July **The BFG** is being brought to the big screen by Hollywood superstar **Steven Spielberg**. It's sure to be the Summer Blockbuster so **join the buzz** and **read it before you see it**!

The BFG is the story of a little girl called Sophie who one night is snatched by a Giant – luckily that Giant is the **Big Friendly Giant** who collects dreams rather than eating people. The story follows their unlikely friendship and their plot to stop the foulsome giants who also live in Giant Country. We have teamed up with our friends at Teachit to bring you this fantastic pack, and within these pages we hope there is everything you need to discover the story of The BFG with your class. All lessons within this pack have both a Literacy and a PSHE objective, and explore the themes of: **FRIENDSHIP**, **DREAMS** and **BELIEVING**.

There are also some **GIGANTIC** celebrations afoot in **2016** – because it marks **100 YEARS** since the birth of **Roald Dahl**! Throughout the year there's an exciting new school's show inspired by **Roald Dahl's stories**, you can book a visit at **www.imagination-seekers.co.uk**. Then in September, your school can join in the **BIGGEST BIRTHDAY PARTY EVER** on **Roald Dahl Day Tuesday 13th September**. Whether you throw a **delumptious Roald Dahl party**, join in with **Dahlicious Dress Up Day** or watch the annual **Roald Dahl webcast** from **Puffin Virtually Live** - stay up-todate and order you free party pack at **www.roalddahl.com/roalddahl100**

THANK YOU - and keep dreaming



llustrations © Quentin Blake



Watch the ONLINE SHOW in your classroom - with thousands of schools around the world!

Celebrating

100 YEARS of

Join in the most **phizz-whizzing** birthday party ever and **SIGN UP FOR FREE** at **www.puffinvirtuallylive.co.uk** Fantastically AMOUS GUESTS!

Nour notice board!

LEARN TO DRAW THE BFGI

HALIZ

ROALD

DAH

Virtual

13 SEPTEMBER



CONTENTS



LESSON PLAN 1:

BOOK THEME: Friendship LITERACY OBJECTIVE: Creating interesting characters PSHE OBJECTIVE: Not judging others by appearances EXTRACT USED: from Chapter 3 'The BFG'

LESSON PLAN 2:

BOOK THEME: Friendship LITERACY OBJECTIVE: Using creative vocabulary PSHE OBJECTIVE: Celebrating the differences in others EXTRACT USED: from Chapter 8 'Snozzcumbers'

LESSON PLAN 3:

BOOK THEME: Friendship LITERACY OBJECTIVE: Using similes and metaphors to enhance description PSHE OBJECTIVE: Preventing bullying EXTRACT USED: from Chapter 11 'Journey to Dream Country'

LESSON PLAN 4:

BOOK THEME: Dreams: LITERACY OBJECTIVE: Devising an exciting plot PSHE OBJECTIVE: Reflecting on personal dreams and goals EXTRACT USED: from Chapter 15 'The Great Plan'

LESSON PLAN 5:

BOOK THEME: Dreams

LITERACY OBJECTIVE: Organizing non-fiction writing

PSHE OBJECTIVE: Understanding human rights

EXTRACT USED: from Chapter 11 'Journey to Dream Country' (different to previous)

LESSON PLAN 6:

BOOK THEME: Believing

LITERACY OBJECTIVE: Writing dialogue

PSHE OBJECTIVE: Overcoming challenges

EXTRACT USED: from Chapter 21 'The Plan'

ACTIVITY SHEET Giant Colour In (2 x pages)

GOBBLEFUNK FUN

ROALD DAHL READING LIST

MORE ABOUT ROALD DAHL

ROALD DAHL DAY 2016





Schools









BOOK THEMES:

- Unlikely friendship
- Judging by appearances

LESSON OBJECTIVES:

- To create interesting characters
- To understand that we should not judge others by the way they look
- To devise an exciting plot

INTRODUCTION:

In the moonlight, Sophie caught a glimpse of an enormous long pale wrinkly face with the most enormous ears. The nose was as sharp as a knife, and above the nose there were two bright flashing eyes, and the eyes were staring straight at Sophie. There was a fierce and devilish look about them. (Page 4)

Read aloud this description of the BFG to the class. Ask them to close their eyes as they listen and to imagine they are Sophie, peering out of the window into the dark night at this strange giant figure. Ask them to try as hard as they can to picture the character as the author is describing him. How do they feel when they realize that the Giant is staring at them?

STARTER TASK:

In groups, give the children a short time limit to write down on one sheet of paper all the feelings they experienced when the Giant stared at them (e.g. fear, terror, hairs standing up on the back of their neck). Compare these with other groups in the class. Which feelings were the most common? Why do the children think this is?

POSSIBLE DISCUSSION POINTS:

- Which adjectives create a feeling of fear about the figure?
- The 'enormous' size of the figure: people often feel intimidated by others who are bigger than them. Why is this?
- The simile 'as sharp as a knife' is used to describe the figure's nose: why is this a frightening image? Can the children think of another simile for *sharp* that would not carry the same scary associations as a knife?


NOTE: If children have already read The BFG, they may have said that they feel 'excited' or 'happy' when they imagined looking at him. This could provide an interesting discussion point to come back to later: because they have read the book and know the personality of the Giant, they are not afraid like the other children; they are able to see past his appearance.

Illustrations © Quentin Blake









MAIN TASK: PART ONE

Provide the children with the extracts to read individually or in pairs. Ask the children to think about the following questions as they read:

- What does Sophie think the Giant is going to do?
- Why does she think this?
- How do her feelings towards the Giant change?

Discuss the questions with the children, drawing out that, because of the way the BFG looks, Sophie is afraid of him – she has made assumptions about his personality.

MAIN TASK: PART TWO

For this task, you will need to have prepared enough **APPEARANCE** and **PERSONALITY** cards for each pair/small group in your class.

The children's first task is to match each **APPEARANCE** card to the most likely corresponding **PERSONALITY** card. Set a short time limit for this task and challenge the pairs/groups to race to finish first!

When the children have matched the cards, discuss the results. Did all the groups make the same matches? What **assumptions** have we made about the characters' personalities, based on their appearances?

Remind the children that Sophie also **judged** the BFG based on his appearance: because he looked a bit different, she thought that he would be a bad person. But the BFG turned out to be a Friendly Giant, despite the way that he looked. **You cannot tell what a person is like inside from the way they look on the outside**.

Now ask the children to switch some of the cards to create characters with personalities that don't necessarily match their appearance. Choose children to read aloud some of their favourite results.

NOTE: At this point, you may wish to discuss with the class that the other giants' personalities do actually match their appearances – they are large and scary-looking, and their behaviour is violent and cruel. Do the children think that all cruel people **look** horrible on the outside? You could discuss another cruel character that we hear about in *The BFG:* Mrs Clonkers, the lady who runs Sophie's orphanage. There is no description of her in the book – do the children think it is likely that she is outlandishly scary-looking, like the giants? Or might she be a very ordinary-looking lady, who happens to be rather nasty?











MAIN TASK: PART THREE

Challenge children to create their own character whose appearance does *not* match their personality! Using the worksheet provided, children should draw and label a picture of their character, including as much detail as they possibly can, before going on to describe their character's appearance and personality. Ask them to use the most **delumptiously** exciting words they can think of – and, as an extra **brain-boggling** stretch, can they come up with some **gloriumptious** similes?

PLENARY:

Choose a child to read aloud their description of their character's personality, while the other children draw what they think the character might look like. Would the children have drawn the character differently if they had been given this task **before** the lesson started? Why?











EXTRACT ONE

From Chapter 3: 'The BFG'

The Giant picked up the trembling Sophie with one hand and carried her across the cave and put her on the table.

Now he really is going to eat me, Sophie thought.

The Giant sat down and stared hard at Sophie. He had truly enormous ears. Each one was as big as the wheel of a truck and he seemed to be able to move them inwards and outwards from his head as he wished.

'I is hungry!' the Giant boomed. He grinned, showing his massive square teeth. The teeth were very white and very square and they sat in his mouth like huge slices of white bread.

'P... please don't eat me,' Sophie stammered.

The Giant let out a bellow of laughter. 'Just because I is a giant, you think I is a mangobblying cannybull!' he shouted.













EXTRACT TWO

From Chapter 3: 'The BFG'

'I is a very mixed-up Giant,' the Giant said. 'But I does my best. And I is not nearly as mixed up as the other giants. I know one who gallops all the way to Wellington for his supper.'

'Wellington?' Sophie said. 'Where is Wellington?'

'Your head is full of squashed flies,' the Giant said. 'Wellington is in New Zealand. The human beans in Wellington has an especially scrumdiddlyumptious taste, so says the Welly-eating Giant.'

'What do the people of Wellington taste of?' Sophie asked.

'Boots,' the Giant said.

'Of course,' Sophie said. 'I should have known.'

Sophie decided that this conversation had now gone on long enough. If she was going to be eaten, she'd rather get it over and done with right away than be kept hanging around any more. 'What sort of human beings do *you* eat?' she asked, trembling.

'*Me!*' shouted the Giant, his mighty voice making the glass jars rattle on their shelves. 'Me gobbling up human beans! This I never! The others, yes! All the others is gobbling them up every night, but not me! I is a freaky Giant! I is a nice and jumbly Giant! I is the only nice and jumbly Giant in Giant Country! I is THE BIG FRIENDLY GIANT! I is the BFG. What is *your* name?'


'My name is Sophie,' Sophie said, hardly daring to believe the good news she had just heard.







APPEARANCE CARDS











PERSONALITY CARDS




WICKED and CRUEL. This character is rather this character delights **CLUMSY**. They never in **DISASTER**. They remember to look where they are going, so they create **MISCHIEF** and **MISFORTUNE** are **ALWAYS** having **ACCIDENTS!** wherever they go. SWEET and GENTLE, This character is quite this character is beloved FORGETFUL and can by everyone they meet. often be found SNORING They have a heart of gold, and they are particularly in their armchair. kind to **ANIMALS**. This character is as **STRONG** as an ox and as **SULKY** and **RUDE**. this character enjoys chewing **BRAVE** as a lion. They are always looking for gum and listening to PUNK-ROCK music. **OPPORTUNITIES** to **HELP** people in distress.







CHARACTER WORKSHEET



Character drawing:	Description of appearance:
	Description of personality:











BOOK THEMES:

- Unlikely friendship
- Celebrating differences

LESSON OBJECTIVES:

- To use creative vocabulary
- To celebrate the differences in others



INTRODUCTION:

NOTE: Some readers may find the creative vocabulary used by the BFG difficult to decode. For their benefit, it is important to ensure that they hear the extract read aloud before they begin the first task.

Read aloud the two 'SNOZZCUMBERS' extracts to the class. Before you begin, ask the children to listen very carefully to the vocabulary that is being used. What do they notice? What is different about the BFG's language? Even though he wasn't speaking 'proper' English, did they generally understand what he meant?

TASK ONE: WONDERCRUMP WORDSPOTTER

Write the words '**disgusterous'** and '**wondercrump'** on the board. Would the children be able to find these words in an English dictionary? No, they would not! Tell the children you are going to conduct an experiment. You want to see if they know what 'disgusterous' means, even though it is not in the English language. Ask them to vote for one of two options for its meaning: something **GOOD**, or something **BAD**. Repeat the process for 'wondercrump'.

HOW CURIOUS! Even though these words are not in the English language, the class seemed to understand their meaning. Can the children continue the experiment by identifying the meanings of even more of the BFG's vocabulary?

Distribute copies of the '**Snozzcumbers**' extracts to the children and ask them to work in pairs to read through and identify words that have **positive** and **negative** meanings. As they find the words, they should record them in the table provided on the **WONDERCRUMP WORDSPOTTER** worksheet (see resources).

DIFFERENTIATION: Challenge more able children to fill in the second **WONDERCRUMP WORDSPOTTER** worksheet, which asks them to identify the **word class** as well as whether the word has a positive or negative meaning.

llustrations © Quentin Blake









TASK TWO: WIGGLISH WORDSMITHS

Choose children to read out samples of the positive and negative words that they found in the extracts. How did the children know which words meant something good, and which ones meant something bad? Draw out that Roald Dahl is using parts of words that we may recognize (such as 'disgusting' and 'dangerous') to create new words that mean something similar to the original ones. He is inventing synonyms!

Tell the children that their next task is to become **wordsmiths**, just like Roald Dahl. Using the **WIGGLISH WORDSMITH** worksheet (see resources), they will take parts of existing words in the English language and recombine them to create new and exciting vocabulary.

TASK THREE: CELEBRATING DIFFERENCES

Divide the children into groups and provide each group with a large piece of paper. Ask them to imagine that they are the BFG. When he speaks and his words come out muddled up, how does that make him feel inside? Set the children a short time limit to write down as many feelings as they can on the piece of paper. Choose groups to share some of the feelings they came up with.

Now turn the piece of paper over. When Sophie tells the BFG that she thinks he speaks beautifully, how do his feelings change? Again, ask the groups to write down feelings, and then choose some to share.

Discuss with the children that the BFG felt **different** because of the way he spoke, and that made him feel sad. However, when Sophie praised the BFG's way of speaking, he felt really good about himself.

Give each group a **CELEBRATING DIFFERENCES** scenario card (see resources). Each card describes a Roald Dahl character who is **different** in some way. Ask each group to role-play what they could do or say to the person on the card to help them to feel that their difference is a **positive** thing.

PLENARY:

Ask the children to imagine that they are in the BFG's cave in Sophie's place. What would they say to help the BFG to **celebrate being different**? Choose children to **share their suggestions**.









EXTRACT ONE

From Chapter Eight: Snozzcumbers

'Here is the repulsant snozzcumber!' cried the BFG, waving it about. 'I squoggle it! I mispise it! I dispunge it! But because I is refusing to gobble up human beans like the other giants, I must spend my life guzzling up icky-poo snozzcumbers instead. If I don't, I will be nothing but skin and groans.'

'You mean skin and bones,' Sophie said.

'I *know* it is bones,' the BFG said. 'But please understand that I cannot be helping it if I sometimes is saying things a little squiggly. I is trying my very best all the time.' The Big Friendly Giant looked suddenly so forlorn that Sophie got quite upset.

'I'm sorry,' she said. 'I didn't mean to be rude.'

'There never was any schools to teach me talking in Giant Country,' the BFG said sadly. 'But couldn't your mother have taught you?' Sophie asked.

'My *mother*!' cried the BFG. 'Giants don't have mothers! Surely you is knowing *that*.' 'I did *not* know that,' Sophie said.











EXTRACT TWO

From Chapter Eight: Snozzcumbers

The BFG was still holding the awesome snozzcumber in his right hand, and now he put one end into his mouth and bit off a huge hunk of it. He started crunching it up and the noise he made was like the crunching of lumps of ice.

'It's filthing!' he spluttered, speaking with his mouth full and spraying large pieces of snozzcumber like bullets in Sophie's direction. Sophie hopped around on the table-top, ducking out of the way.

'It's disgusterous!' the BFG gurgled. 'It's sickable! It's rotsome! It's maggotwise! Try it yourself, this foulsome snozzcumber!'

'No, thank you,' Sophie said, backing away.

'It's all you're going to be guzzling around here from now on so you might as well get used to it,' said the BFG. 'Go on, you snipsy little winkle, have a go!'

Sophie took a small nibble. 'Uggggggggh!' she spluttered. 'Oh no! Oh gosh! Oh help!' She spat it out quickly. 'It tastes of frogskins!' she gasped. 'And rotten fish!'

'Worse than that!' cried the BFG, roaring with laughter. 'To me it is tasting of clockcoaches and slime-wanglers!'

'Do we really have to eat it?' Sophie said.

'You do unless you is wanting to become so thin you will be disappearing into a thick ear.' 'Into *thin* air,' Sophie said. 'A thick ear is something quite different.'

Once again that sad winsome look came into the BFG's eyes. 'Words,' he said, 'is oh such a twitch-tickling problem to me all my life. So you must simply try to be patient and stop squibbling. As I am telling you before, I know exactly what words I am wanting to say, but somehow or other they is always getting squiff-squiddled around.'

'That happens to everyone,' Sophie said.

'Not like it happens to me,' the BFG said. 'I is speaking the most terrible wigglish.'

'I think you speak beautifully,' Sophie said.

'You do?' cried the BFG, suddenly brightening. 'You really do?' 'Simply beautifully,' Sophie repeated.

'Well, that is the nicest present anybody is ever giving me in my whole life!' cried the BFG. 'Are you sure you is not twiddling my leg?'

'Of course not,' Sophie said. 'I just love the way you talk.'

'How wondercrump!' cried the BFG, still beaming. 'How whoopsey-splunkers! How absolutely squiffling! I is all of a stutter.'

Illustrations © Quentin Blake





WONDERCRUMP WORDSPOTTER

s.



THE BFG has many WEIRD and WONDERCRUMP words in his vocabulary! Some of them have POSITIVE (good) meanings and some have NEGATIVE (bad) meanings.

How many of them can you spot in the extracts? Record the words you've spotted in the table below.

Positive Words	Negative Words

llustrations © Quentin Blake







WONDERCRUMP WORDSPOTTER



The BFG has many **WEIRD** and **WONDERCRUMP** words in his vocabulary! Some of them have **positive** (good) meanings and some have **negative** (bad) meanings.

How many of them can you spot in the extracts? Can you work out which of them are verbs, which are nouns and which are adjectives? **Record the words you spot in the table below:**

	Positive Words	Negative Words
Adjectives		
Nouns		
Verbs		

llustrations © Quentin Blake





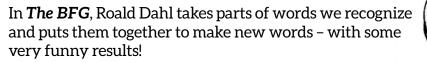


WIGGLISH WORDSMITH

FREE D.I.Y.

EARS!

GIAN



Use the table below to make some new words for yourself. You could use a dictionary or thesaurus to help you to come up with some real **WHOOPSEY-SPLUNKERS**!

First Word	+	Second Word	=	New Word!
Wiggly	+	English	=	Wigglish
	+		=	
	+		=	
	+		=	
	+		=	
	+		=	
	+		=	
	+		=	
	+		=	
	+		=	
	+		=	
	+		=	

Illustrations © Quentin Blake







CELEBRATING DIFFERENCES SCENARIO CARDS



Matilda A little girl who is different SOPHIE from her family because she loves reading books - her family despise them. A little girl who is She is also different different from lots of from her classmates other children because because she can spell she has grown up in a very long words and village orphanage with solve extremely complicated no parents. maths problems in her head. JAMES TROTTER Charlie A little boy who feels different and lonely because he has not A little boy who is different from his friends at school got any friends at all. He lives because his family is with his nasty Aunt Spiker and Aunt Sponge on the top of extremely poor. All four of an enormous hill. He has his grandparents live with no toys to play with and him and his parents, and no books to read, and no they all have nothing to other children are ever eat for dinner except invited to come to play. cabbage soup. DANNY 🕯 MR HOPPY A very shy old man

A little boy who is different from lots of other children because his mother died when he was a baby. He is also different because he doesn't live in a house – he lives in an old gipsy caravan with his father.

llustrations © Quentin Blake



©@roald_dahl www.roalddahl.com

who feels different

because he finds it

extremely hard to

talk to other people.

He is in love with his

neighbour but cannot

express his feelings.









BOOK THEMES:

• Friendship

LESSON OBJECTIVES:

- To understand what bullying is
- To understand how to prevent bullying
- To use similes and metaphors to enhance character description

INTRODUCTION:

Read the extract to the children, or encourage the children to read the extract to themselves. Ask the children to discuss with their talking partners how they would describe the relationship between the BFG and the other giants. Are they friends? Draw out that the other giants are bullying the BFG.

TASK ONE: DEALING WITH BULLIES

Provide pairs of children with copies of the extract. Ask them to work together to underline or highlight all the parts of the extract where the BFG is being bullied. Choose children to share the examples they have found, while you record these on an interactive whiteboard/flipchart, organizing the examples into different lists (one for **verbal bullying** and one for **physical bullying**) without explaining what you are doing. Can the children spot why you have put the examples on different sides of the board? Can they work out what the headings of the two lists should be?

Put the children into small groups and ask them to imagine that they are Sophie. Can they come up with suggestions for the BFG as to what he could have done to avoid this bullying situation? Can they think of anything he could do to avoid being bullied in the future?

Draw the class together and discuss how individuals can respond to bullying. You may wish to refer to the bullying policy in your school during this discussion. Make sure the children are aware of a range of appropriate courses of action (depending on the level of bullying experienced), e.g.:

- Responding with humour
- Walking away
- Finding a different friend to play with
- Telling a teacher
- Telling a parent or guardian
- Speaking up on behalf of other children









TASK TWO: MY FROTHBUNGLING BULLY

Roald Dahl's description of the bullying Bloodbottler is truly terrifying! Read it aloud to the children, asking them to make notes of any images that really stick out to them.

His foul face was round and squashy-looking. The eyes were tiny black holes. The nose was small. But the mouth was huge. It spread right across the face almost ear to ear, and it had lips that were like two gigantic purple frankfurters lying one on top of the other. Craggy yellow teeth stuck out between the two purple frankfurter lips, and rivers of spit ran down over the chin. It was not in the least difficult to believe that this ghastly brute ate men, women and children every night.

Discuss Roald Dahl's use of language in this passage. For example:

- Why does he describe the Bloodbottler's drool as 'rivers of spit'? (Using the metaphor of a river emphasizes his size and the sheer amount of saliva!)
- Why does he use the adjective 'craggy' for the teeth? (Crags are associated with mountains which again emphasizes the Bloodbottler's size. 'Craggy' also makes his teeth sound as though they are jagged and broken perhaps through fighting, or through chewing human bones!)
- Did the children spot the simile in the description?

Challenge the children to invent a really nasty bully using the **MY FROTHBUNGLING BULLY** worksheet (see resources). What would they look like? (Link to Session 1 on judging by **appearances:** remember – just because someone is a nasty person doesn't mean that they will look nasty on the outside!) How does their bully behave? Who are their bully's victims? Ask the children to use the worksheets provided to help them to write a character description of their bully, thinking carefully about the effect of the vocabulary that they choose.

PLENARY:

Ask the children to come up with three top tips for dealing with bullies.







EXTRACT FROM



EXTRACT ONE

From Chapter Eleven: 'Journey to Dream Country'

'Here comes the runty one!' boomed the Fleshlumpeater. 'Ho-ho there, runty one! Where is you splatch-winkling away to in such a hefty hurry?' He shot out an enormous arm and grabbed the BFG by the hair. The BFG didn't struggle. He simply stopped and stood quite still and said, 'Be so kind as to be letting go of my hair, Fleshlumpeater.'

The Fleshlumpeater released him and stepped back a pace. The other giants stood around, waiting for the fun to start.

'Now then, you little grobsquiffler!' boomed the Fleshlumpeater. 'We is all of us wanting to know where you is galloping off to every day in the daytime. Nobody ought to be galloping off to anywhere until it is getting dark. The human beans could easily be spotting you and starting a giant hunt and we is not wanting that to happen, is we not?'

'We is not!' shouted the other giants. 'Go back to your cave, runty one!'

'I is not galloping to any human bean country,' the BFG said. 'I is going to other places.'

'I is thinking,' said the Fleshlumpeater, 'that you is catching human beans and keeping them as pets!'

'Right you is!' cried the Bloodbottler. 'Just now I is hearing him chittering away to one of them in his cave!'

'You is welcome to go and search my cave from frack to bunt,' the BFG answered. 'You can go looking into every crook and nanny. There is no human beans or stringy beans or runner beans or jelly beans or any other beans in here.'

Sophie crouched still as a mouse inside the BFG's pocket. She hardly dared breathe. She was terrified she might sneeze. The slightest sound or movement would give her away. Through the tiny peep-hole she watched the giants clustering around the poor BFG. How revolting they were! All of them had piggy little eyes and enormous mouths with thick sausage lips. When the Fleshlumpeater was speaking, she got a glimpse of his tongue. It was jet black, like a slab of black steak. Every one of them was more than twice as tall as the BFG.

Suddenly, the Fleshlumpeater shot out two enormous hands and grabbed the BFG around the waist. He tossed him high in the air and shouted, 'Catch him, Manhugger!'

The Manhugger caught him. The other giants spread out quickly in a large circle, each giant about twenty yards from his neighbour, preparing for the game they were going to play. Now the Manhugger threw the BFG high and far, shouting 'Catch him, Bonecruncher!'

The Bonecruncher ran forward and caught the tumbling BFG and immediately swung him up again. 'Catch him, Childchewer!' he shouted.

And so it went on. The giants were playing ball with the BFG, vying with each other to see who could throw him the highest.







MY FROTHBUNGLING BULLY



Notes about how my bully looks:

e.g. his hair is 'long and dark and tangled'; his eyes are 'tiny black holes'.

Objects/animals to which I could compare my bully's appearance: *e.g. a bear, a mountain.*

Similes and metaphors I could use: *e.g.* he loomed above me like a grizzly bear; he had 'craggy yellow teeth' (like a mountain).

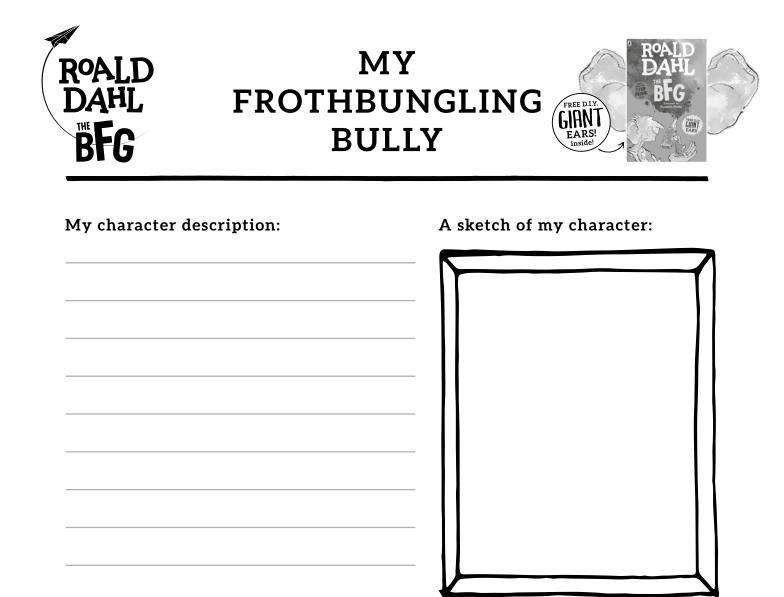
Notes about how my bully behaves: e.g. he is greedy; he has no manners.

Objects/animals to which I could compare my bully's behaviour: *e.g. a vulture; cold metal.*

Similes and metaphors I could use: *e.g. his words tore into me like a vulture's sharp beak; his heart was a cold lump of iron.*

















BOOK THEMES:

• Dreams

LESSON OBJECTIVES:

- To reflect on personal aspirations and goals
- To devise an exciting plot



INTRODUCTION:

Ask the children if any of them remember the dreams that they have at night. Choose two or three children who don't mind describing one of their dreams to the class. How do our dreams make us feel? Record children's responses on a flipchart or interactive whiteboard.

TASK ONE: DREAM MIXING

Ask the children to read through the extracts provided. What does Sophie find out that the BFG can do with the dreams?

Tell the children that their task is to mix up some of the BFG's dreams! Give pairs of children a set of **DREAM LABELS** (see resources). Explain that each of these labels belongs to a dream jar from *The BFG*. The pair must shuffle the set and then deal out two labels each. Now ask the children to imagine that the BFG has tipped these two dreams into one jar and is whizzing them up with his gigantic egg-beater. What will happen to their dreams? How will they combine into one new dream?

Challenge the children to come up with a short plot for their new, mixed dream. How does the dream begin? What happens next? How does the dream end? Ask them to write their dream down on the DREAM MIXING worksheet (see resources), being sure to make it as exciting – or scary! – as possible.

DIFFERENTIATION:

Challenge more able writers to combine three or more dream labels into a single plot!











TASK TWO: MY PERSONAL DREAM

Tell the children that there are two different meanings for the word 'dream'. Ask them to work with their talking partner to see if they can think of both meanings.

A dream is something that we have when we go to sleep at night, like the dreams that the BFG blows through bedroom windows – but a dream can also be a **personal aspiration or goal**: something that we really want to achieve. Tell the children that Sophie and the BFG have a dream that is an **aspiration**: their dream is to put a stop to the giants and their human-guzzling ways!

Ask the children to think about their own personal dreams. They might aspire to perform in a school play, or to learn to ride a bike, or to play in a school rugby final. Or perhaps their dreams are more long-term goals, such as what they would like to do when they grow up. Once the children have decided on their personal dreams, ask them to write them on the label of a dream jar of the **MY PERSONAL DREAM** worksheet (see resources). They should then draw and colour what they think their personal dream will look like inside the jar – you could provide a variety of materials such as paints, sequins and glitter to make the dreams look extra special.

PLENARY:

Ask the children to complete the following sentence:

Having a personal dream is important to me because ...







EXTRACT FROM THE BFGG



EXTRACT ONE

From Chapter 15: 'The Great Plan'

'Can you make a person dream absolutely anything in the world?'

'Anything you like,' the BFG said proudly.

'If I said I wanted to dream that I was in a flying bathtub with silver wings, could you make me dream it?'

'I could,' the BFG said.

'But how?' Sophie said. 'You obviously don't have exactly that dream in your collection.' 'I do not,' the BFG said. 'But I could soon be mixing it up.'

'How could you mix it up?'

'It's a little bit like mixing a cake,' the BFG said. 'If you is putting the right amounts of all the different things into it, you is making the cake come out any way you want, sugary, splongy curranty, Christmassy or grobswitchy. It is the same with dreams.'

'Go on,' Sophie said.

'I has dillions of dreams on my shelfs, right or left?'

'Right,' Sophie said.

'I has dreams about bathtubs, lots of them. I has dreams about silver wings. I has dreams about flying. So all I has to do is mix those dreams together in the proper way and I is very quickly making a dream where you is flying in a bathtub with silver wings.'

'I see what you mean,' Sophie said. 'But I didn't know you could mix one dream with another.'

'Dreams *like* being mixed,' the BFG answered. 'They is getting very lonesome all by themselves in those glassy bottles.'











EXTRACT FROM THE **BFG**



EXTRACT TWO

From Chapter 16: 'Mixing the Dream'

In about half an hour the BFG had found all the dreams he wanted and had tipped them into the one huge jar. He put the jar on the table. Sophie sat watching him but said nothing. Inside the big jar, lying on the bottom of it, she could clearly see about fifty of those oval sea-green jellyish shapes, all pulsing gently in and out, some lying on top of others, but each one still a quite separate individual dream.

'Now we is mixing them,' the BFG announced. He went to the cupboard where he kept his bottles of frobscottle, and from it he took a gigantic egg-beater. It was one of those that has a handle which you turn, and down below there are a lot of overlapping blades that go whizzing around. He inserted the bottom end of this contraption into the big jar where the dreams were lying. 'Watch,' he said. He started turning the handle very fast.

Flashes of green and blue exploded inside the jar. The dreams were being whisked into a sea-green froth.

'The poor things!' Sophie cried.

'They is not feeling it,' the BFG said as he turned the handle. 'Dreams is not like human beans or animals. They has no brains. They is made of zozimus.'

After about a minute, the BFG stopped whisking. The whole bottle was now full to the brim with large bubbles. They were almost exactly like the bubbles we ourselves blow from soapy water, except that these had even brighter and more beautiful colours swimming on their surfaces.









DREAM LABELS



This DREAM is about how I is SAVING my TEECHER from DROWNING.

I is MAKING myself a MARVELUS pair of SUCTION BOOTS and when I put them on I is abel to walk strate up the kitshun wall and across the ceiling. I DISCOVER that if I is STARING very hard at my teecher in a SPESHAL way, I is able to put her to SLEEP.

I has **RITTEN** a book and it is SO EXCITING nobody can put it down.

I is **CLIMBING** Mount Everast with just my PUSSY-CAT for cumpany.

I is **INVENTING** a car that runs on TOOTHPASTE.

I is abel to MAKE the ELEKTRIK LITES go on and off just by WISHING it. I is abel to JUMP out of any HIGH WINDOW and FLOTE down safely.

I has a PET BEE that makes ROCK and ROLL musik when it flies. I is only an EIGHT year old little boy but I is growing a SPLENDID bushy beard and all the other boys is JALOUS.

llustrations © Quentin Blake





DREAM MIXING



INSTRUCTIONS:

- Take two **DREAM LABELS** and read them carefully.
- Glue the labels on to the spaces provided on your sheet.
- Next, imagine that **the BFG** has whizzed up your two dreams with his **gigantic** egg-beater!
- Write down your new, combined dream in the space below. Remember to include a clear **beginning**, a **middle** and an **end**.
- Illustrate an **EXCITING SCENE** from your **DREAM**.



Glue DREAM LABEL ONE here.

Glue DREAM LABEL TWO here.

'After about a minute, the BFG stopped whisking. The whole bottle was now full to the brim with large bubbles . . .'

My new dream:

llustrations © Quentin Blake







DREAM MIXING



My illustration:



Illustrations © Quentin Blake







Illustrations © Quentin Blake











BOOK THEMES:

• Dreams

LESSON OBJECTIVES:

- To understand that everyone has human rights
- To use simple organizational devices for non-fiction

INTRODUCTION:

Read the extract to the children, or ask the children to read the extract to themselves. Encourage the children to discuss with their talking partners what they think the BFG means at the end, when he says that 'one right is not making two lefts'. (Two wrongs don't make a right!)

Display the word 'right' on the interactive whiteboard/flipchart. Why did the BFG get a little muddled up with this word? Draw out that the BFG was muddled because the word 'right' has several definitions. Challenge table groups to come up with as many of the definitions as they can within two minutes, then take their feedback.

Write 'human rights' on the board. Does anyone know what these are? Draw out that these are the basic and fundamental entitlements that all humans should have. Explain that these became law in the UK through the Human Rights Act in 1998, meaning that everyone has to respect one another's human rights. Unfortunately, not everybody abides by these rules – **but, just as Sophie and the BFG dream of and work towards a world in which giants do not eat humans**, so we can dream of and work towards a world in which everyone receives their human rights.



Schools









TASK ONE: guess the human right

Provide groups of three or more children with a set of **HUMAN RIGHTS** cards (see resources) and a separate list of human rights. Each card represents one of the following human rights:

- Right to life
- Freedom from torture
- Freedom from slavery
- Right to a fair trial
- Freedom of speech
- Freedom of religion
- Freedom of movement
- Right to marry

One child selects a card from the pack at random. They then draw an illustration of the human right on a piece of paper – without speaking! – while their team-mates try to guess which one of the list of human rights it is. Once a team-mate guesses correctly, the card is won and play passes clockwise to the next team member. Continue until all the rights cards have been won. The first group of children to guess all of the human rights correctly are the winners.

DIFFERENTIATION: To make the game more challenging, do not provide the list of human rights for the guessing team-mates.

IMPORTANT NOTE: Ensure that the children understand that there are more human rights than the cards represent, and that there are ongoing debates about recognizing new rights.











TASK TWO: The Piggy-Wig Rights Act

Explain to the children that human rights can be seen as a set of rules that all humans should follow in order to live safe, healthy and fulfilling lives. However, the BFG points out to Sophie that the humans' rules do not suit the piggy-wig, just as the giants' rules do not suit the humans!

Challenge the children to work in pairs to come up with a list of rights for the piggy-wiggies! What will these creatures need to keep them safe, healthy and fulfilled? The children should use the **PIGGY-WIG RIGHTS ACT** worksheet (see resources) to help them structure their work, using the title of the right as a subheading, with a paragraph explaining the right beneath.

Once the children have identified a list of rights, they could design an eye-catching leaflet to announce the **PIGGY-WIG RIGHTS ACT**, ensuring that they organize the work using subheadings and paragraphs.

PLENARY: THINKING QUESTIONS

Which fundamental human right do Sophie and the BFG discuss in the extract we read at the start of the lesson? (The right to life.)

Which two of your piggy-wig rights would you say are the most important and why?

Which two human rights would you say are the most important and why?







EXTRACT FROM THE BFGG



EXTRACT ONE

From Chapter 11: 'Journey to Dream Country'

'But if all these people are disappearing every night, surely there's some sort of an outcry?' Sophie said.

'The world is a whopping big place,' the BFG said. 'It has a hundred different countries. The giants is clever. They is careful not to be skididdling off to the same country too often. They is always switchfiddling around.'

'Even so . . .' Sophie said.

'Do not forget,' the BFG said, 'that human beans is disappearing everywhere all the time even *without* the giants is guzzling them up. Human beans is killing each other much quicker than the giants is doing it.'

'But they don't *eat* each other,' Sophie said.

'Giants isn't eating each other either,' the BFG said. 'Nor is giants *killing* each other. Giants is not very lovely, but they is not killing each other. Nor is crockadowndillies killing other crockadowndillies. Nor is pussy-cats killing pussy-cats.'

'They kill mice,' Sophie said.

'Ah, but they is not killing their own kind,' the BFG said. 'Human beans is the only animals that is killing their own kind.'

'Don't poisonous snakes kill each other?' Sophie asked. She was searching desperately for another creature that behaved as badly as the human.

'Even poisnowse snakes is never killing each other,' the BFG said. 'Nor is the most fearsome creatures like tigers and rhinostossterisses. None of them is ever killing their own kind. Has you ever thought about that?'

Sophie kept silent.

'I is not understanding human beans at all,' the BFG said. 'You is a human bean and you is saying it is grizzling and horrigust for giants to be eating human beans. Right or left?'

'Right,' Sophie said.

'But human beans is squishing *each other* all the time,' the BFG said. 'They is shootling guns and going up in aerioplanes to drop their bombs on each other's heads every week. Human beans is always killing other human beans.'

(Continued on next page)

d.'

llustrations © Quentin Blake









EXTRACT ONE (continued)

He was right. Of course he was right and Sophie knew it. She was beginning to wonder whether humans were actually any better than giants. 'Even so,' she said, defending her own race, 'I think it's rotten that those foul giants should go off every night to eat humans. Humans have never done *them* any harm.'

'That is what the little piggy-wig is saying every day,' the BFG answered. 'He is saying, "I has never done any harm to the human bean so why should he be eating me?"'

'Oh dear,' Sophie said.

'The human beans is making rules to suit themselves,' the BFG went on. 'But the rules they is making do not suit the little piggy-wiggies. Am I right or left?'

'Right,' Sophie said.

'Giants is also making rules. Their rules is not suiting the human beans. Everyone is making his own rules to suit himself.'

'But you don't like it that those beastly giants are eating humans every night, do you?' Sophie asked.

'I do not,' the BFG answered firmly. 'One right is not making two lefts. Is you quite cosy down there in my pocket?









HUMAN RIGHTS




RIGHT TO RIGHT TO A FAIR TRIAL LIFE If a person is accused of a crime, All humans have the right not to they should have their case heard be killed by another human. before a fair and neutral court. FREEDOM FROM FREEDOM FROM **SLAVERY** TORTURE No human should be owned No human should have severe pain by another human. inflicted on them as a punishment. No human should be forced Pain or suffering should not be to work without pay. used as a way of making people do something they don't want to do. FREEDOM OF FREEDOM OF **SPEECH** RELIGION All humans should be allowed to All humans should be allowed to practise state their opinions without being whichever religion they believe in. punished or censored. They should also be allowed to (However, humans should not say things that change their religion, or to stop they know are not true, or that might harm or having a religion at all. encourage harm of other people.) FREEDOM OF RIGHT TO MARRY **MOVEMENT** All humans who are old enough should All humans should be allowed to have the right to marry each other. travel around within their country. No one should be stopped from They should also be allowed to leave getting married because of their their country and return to it race, nationality or religion. whenever they want.








THE PIGGY-WIG RIGHTS ACT



Can you come up with a SET OF RIGHTS for the PIGGY-WIGGIES?

What do these **creatures** need to keep them **SAFE**, **HEALTHY** and **FULFILLED**?

Fill out the table below, using the title of each **PIGGY-WIG RIGHT** as a subheading, with a paragraph **explaining the right** beneath. An example has been provided to help you.





RIGHT TO MUD


As piggy-wiggies cannot produce sweat, rolling in wet mud is essential for keeping them cool.

Furthermore, a crust of dried mud prevents the sun's rays from burning the piggy-wig's delicate pink skin.

Therefore, all piggy-wiggies should have access to a pool of mud in which they can bathe, roll, wallow, etc.







llustrations © Quentin Blake











BOOK THEMES:

• Believing in oneself

LESSON OBJECTIVES:

- To write exciting dialogue
- To believe in your ability to overcome challenges

INTRODUCTION:

Read the extract to the class or ask them read it to themselves. While they read, ask them to compare the attitude of the Head of the Air Force to the attitude of the young pilot. What do they notice?

Draw out that the Head of the Air Force is terrified of flying into the unknown Giant Country, and he doesn't believe that it will be possible to complete the journey safely! The young pilot, however, believes that the journey will be possible, and he is excited by the challenge of flying somewhere unknown.

TASK ONE: BELIEVING IN YOURSELF

Ask the children to think about a time when they have faced something unknown or difficult – perhaps competing in a sport, or trying out a new activity for the first time, or learning something challenging in school. How did they feel before they started? Ask them to write down each of their feelings on a separate slip of paper.

Put two hula-hoops on the classroom floor. Label one hoop 'Positive Feelings' and the other 'Negative Feelings'. Ask the children to come and place each of their written feelings in the appropriate hoop. Choose some of the negative feelings to share aloud with the class (these may include feelings such as 'worried', 'anxious', 'miserable'). **Ask:** Why do we sometimes experience these negative feelings when we face challenges? Draw out that, just like the Head of the Air Force in The BFG, sometimes we don't believe that it is possible to overcome the challenges that we face.

Now share some of the positive feelings with the class (these may include feelings such as 'excited', 'focused', 'confident'). **Ask:** If you felt like this before facing a challenge, do you think you would be more or less likely to succeed? Draw out that believing in yourself and your own ability is a big step towards overcoming challenges – it gives you the confidence you need to have a go!











TASK TWO: JABBELING DIALOGUE DICE GAME

Divide the children into pairs. Give each pair a dice, and a copy of the **JABBELING DIALOGUE DICE GAME** worksheet. The first child must roll the dice to select a character from *The BFG* who **does** believe in themselves. The second child must roll the dice to select a character from *The BFG* who **does not** believe in themselves. (If the second child rolls the same character as the first, they must roll again to ensure that they select a different character.) The pair must then roll the dice for a final time to select a scenario for the two characters.

Ask the children to role-play a conversation between their characters. What sort of things would they say in their scenario? How would they react to each other? Remind them to use the language appropriate to their character – for example, while the Queen will use quite formal vocabulary, the BFG will **jabbel** in **wigglish**!

Now challenge the children to write down their role-played conversation as dialogue. Remind them to be sure to punctuate the speech correctly, and to start a new paragraph for each speaker.

PLENARY:

Choose children to read aloud their conversations to the class. Can the other children tell which of the two characters **believes in themselves** and which **does not**? What could they say to boost the confidence of the character who doesn't believe in themselves?











EXTRACT ONE

From Chapter 22: 'Capture!'

'Be careful to hang on tight!' the BFG said. 'We is going fast as a fizzlecrump!' The BFG changed into his famous top gear and all at once he began to fly forward as though there were springs in his legs and rockets in his toes. He went skimming over the earth like some magical hop-skip-and-jumper with his feet hardly ever touching the ground. As usual, Sophie had to crouch low in the crevice of his ear to save herself from being swept clean away.

The nine pilots in their helicopters suddenly realized they were being left behind. The giant was streaking ahead. They opened their throttles to full speed, and even then they were only just able to keep up.

In the leading machine, the Head of the Air Force was sitting beside the pilot. He had a world atlas on his knees and he kept staring first at the atlas, then at the ground below, trying to figure out where they were going. Frantically he turned the pages of the atlas. 'Where the devil *are* we going?' he cried.

'I haven't the foggiest idea,' the pilot answered. 'The Queen's orders were to follow the giant and that's exactly what I'm doing.'

The pilot was a young Air Force officer with a bushy moustache. He was very proud of his moustache. He was also quite fearless and he loved adventure. He thought this was a super adventure. 'It's fun going to new places,' he said.

'*New places!*' shouted the Head of the Air Force. 'What the blazes d'you mean *new places*?'

'This place we're flying over now isn't in the atlas, is it?' the pilot said, grinning.

'You're darn right it isn't in the atlas!' cried the Head of the Air Force. 'We've flown clear off the last page!'

'I expect that old giant knows where he's going,' the young pilot said.

'He's leading us to disaster!' cried the Head of the Air Force. He was shaking with fear. In the seat behind him sat the Head of the Army, who was even more terrified.

'You don't mean to tell me we've gone right out of the atlas?' he cried, leaning forward to look.

'That's exactly what I *am* telling you!' cried the Air Force man. 'Look for yourself. Here's the very last map in the whole flaming atlas! We went off that over an hour ago!' He turned the page. As in all atlases, there were two completely blank pages at the very end. 'So now we must be somewhere here,' he said, putting a finger on one of the blank pages.

'Where's here?' cried the Head of the Army.

The young pilot was still grinning broadly. He said to them, 'That's why they always put two blank pages at the back of the atlas. They're for new countries. You're meant to fill them in yourself.'





JABBELING DIALOGUE DICE GAME



INSTRUCTIONS:

- **1.** Choose which of you is going to be Player A, and which is going to be Player B.
- 2. Player A rolls the dice to select a character who believes in themselves.
- **3.** Player B rolls the dice to select a character **who does not believe in themselves**. (Note: if Player B gets the same character as Player A, they must roll again until they have a different character.)
- 4. Player A rolls the dice again to select a scenario.
- **5.** Player A and Player B role-play a conversation between their two characters, imagining what they would say to each other in that scenario.

Number on dice	Character who believes in themselves	Character who does not believe in themself	Scenario
1	Sophie	The Fleshlumpeater	They are both trying to catch a golden phizzwizard.
2	The BFG	The Bloodbottler	They are both trying to cook a breakfast fit for a giant.
3	The Bloodbottler	Head of the Air Force	They are both trying to climb over the walls of Buckingham Palace.
4-	The Queen	The BFG	They are both trying to fight Jack the giant-killer.
5	The Fleshlumpeater	Sophie	They are both trying to fly a helicopter into Giant Country.
6	Head of the Air Force	The Queen	They are both trying to mix the perfect dream.

llustrations © Quentin Blake



From the human beans that created E.T. and the author of Charlie and the Chocolate Factory and Matilda

Dream the Impossible





Look inside to unlock the adventure with creative lessons and activities! WELCOME

WHERE THE STORY BEGINS

40.00

THE TALENTS OF TWO OF THE WORLD'S GREATEST STORYTELLERS – Roald Dahl and Steven Spielberg – finally unite to bring Roald Dahl's beloved novel The BFG to life. Directed by Spielberg, from a screenplay by Melissa Mathison, The BFG tells the imaginative story of a young girl and the Giant who introduces her to the wonders and perils of Giant Country.



The following activities will help you bring the film into your classroom. Your class will learn about:

- Asking and answering questions referring to character and plot development
- Describing and identifying character traits and attributes
- Learning about Roald Dahl's writing process
- Using analytical skills and creativity to create a new trailer.

This programme supports the following skills

Lesson 1

Engage effectively in a range of collaborative discussions.

Ask and answer questions about information from a speaker, offering appropriate elaboration and detail.

Speak in complete sentences when appropriate to task and situation in order to provide requested detail or clarification.

Lesson 2

Refer to details and examples when explaining text.

Determine a theme of a story.

Describe in depth a character.

Compare and contrast two or more characters.

Lesson 3

Determine an author's point of view or purpose in a text and explain how it is conveyed in the text.

Explain how an author develops the point of view of the narrator or speaker in a text.

Cite textual evidence to support analysis of what the text says explicitly as well as inferences drawn from the text.

Develop the topic with relevant, well-chosen facts, definitions, concrete details and quotations, or go to **disney.wikia.com/wiki/ The_BFG/Gallery** for other information and examples.



Look out for more videos and interviews with the cast and **Steven Spielberg** about **The BFG**, which can be used as further video resources. Visit **www.roalddahl.com** for more and follow **The BFG** movie on Facebook for the latest movie news.

DREAM BIG, STORYTELLERS GIANT TRAILER ANALYSIS

Watch The BFG movie trailer with your class (you can find it in the Roald Dahl world at puffin.co.uk).

CHALLENGE Watch the trailer and then ask the class how many references to the book they can spot. Use the book to find quotes that match the action. See who can spot the most – here are a few clues to get you started...

- 1. **The BFG snatching Sophie** 'a huge hand with pale fingers came snaking in the through the window.'
- 2. The Dream-Blower 'very long, thin trumpet'
- 3. The Snozzcumber 'I squiggle it! I mispise it! I dispunge it!'
- The group of Giants the Bonecruncher, the Manhugger, the Childeater, and of course, 'the horriblest of them all', the Fleshlumpeater
- 5. The BFG 'I is a nice and jumbly Giant! I is the only nice and jumbly Giant in Giant Country! I is THE BIG FRIENDLY GIANT! I is the BFG!'





DISCUSSION QUESTIONS

Which parts of the story were chosen for the trailer and why?

What is the atmosphere of the trailer and how is this feeling created? Think about the lighting, music, narration and how the characters are introduced.

Look at the movie trailers for other popular films, like Harry Potter, Paddington Bear and Percy Jackson and the Lightning Thief and discuss what makes a good trailer?

Why do they think certain parts of the story were chosen? And why were other parts left out?

TASK 🚍

Explain how making a trailer or a movie is just like telling a story: you have to think about your audience and what type of story it is you're trying to tell, e.g. scary, romantic, old-fashioned or show-stopping. Divide the class into small groups and challenge them to create a new trailer for **The BFG** – with a twist. Give each group a different film genre: Horror, Romantic, Comedy, Silent, Musical. Make sure they keep it a secret.

Tell them to find parts of the story which match these themes – think about using different characters as the hero, how would the trailer be different if it was from the Fleshlumpeater's or the Queen's perspective?

The groups should then devise a piece of theatre or write a storyboard - don't forget to add a release date!

Once they're finished, perform or share the storyboards with the rest of the class and see if they can identify the genres.

THE BEFORE

Blue Peter are running a really exciting 'Dream Big' competition around the release of The BFG movie. Keep watching the show on CBBC to find out more!

- COMPETITION ALERT D-



DREAM BIG, INSPIRATION

Essential Question: What are our goals and dreams, and how do friends and family help us achieve them?

Directions:

- Share the classroom poster and encourage students to read the quote aloud. Ask students to reflect on what the quote means to them.
- Using Worksheet B, introduce students to Roald Dahl's The BFG, a novel that takes readers to a place called Giant Country, where evil giants that gobble up human 'beans' roam. Among them is the BFG – the Big Friendly Giant. He lives by a different set of rules. He befriends a young girl named Sophie, and through their unlikely friendship they're able to accomplish extraordinary things. Explain also that, while their friendship is out of the ordinary, the love and support they show each other gives them strength and inspiration to achieve their goals.
- Ask students to **read** the book excerpts from Worksheet B and discuss goals and dreams with them, emphasizing that, with the support of others, you can achieve anything.
- Ask students to complete Worksheet A. Remind students to dream BIG and illustrate one of their dreams to share with their families and friends.
- **5**, **Explain** to your students that they are going to use these pictures to create a Dream Jar. The jar will be available for students to drop in pieces of paper that list their dreams and goals throughout the year.



DREAM BIG, CHARACTERS

Essential Question: Why are characters important to stories, and how can they influence each another?

Directions:

- Explain to your students that a story's characters help to advance the story's plot and help the reader identify with the various elements in the story.
- Discuss what an author L needs to create a good

defines dreams and goals.



character (i.e. well-developed and interesting descriptive glimpses of the character's traits and attributes). An author shows a character's traits and attributes through the character's behaviours - how he or she reacts to things, treats others, or

Distribute Worksheet B and ask students to J read the excerpts.

- Discuss the differences between character 4 traits and character attributes: A trait is the way a character acts. It is part of one's personality and it is a part of how one behaves and reacts to what happens in the plot. It is an ingrained part of one's personality. An attribute is usually seen as something a character has acquired through experience. An attribute can be a quality that a character learns through time.
- Refer to Worksheet B and the BFG Student **J** Movie Magazine to learn more about Sophie and the BFG. Then discuss what makes them such strong characters. List their traits and attributes. For example, Sophie is small but brave, and the BFG is big but gentle.
- ,Ask students to brainstorm ideas for characters. A way to begin the discussion is to bring out an assortment of four to five hats. Invite students to choose a hat to focus on and describe the type of character who might wear that hat.
- 7 For homework, distribute Worksheet C and ask students to create their character sketches. Encourage them to share their character sketches with the class the next day.



DREAM BIG, STORYTELLERS

Essential Questions: How does a writer's life connect to his or her work? What makes a good storyteller?

Directions:

In advance of teaching this lesson, ask students to conduct research for homework about the writer and storyteller Roald Dahl. Advise them to focus their research on a particular aspect of his writing style, unique voice or creative process. Prompt students with questions, including: What makes Roald Dahl such a good storyteller? What is it about his process that interests or inspires you to become writers? How do his stories inspire readers? What messages does Roald Dahl want to communicate to his readers?



- In class, **discuss** the importance of storytelling as a method of passing on facts or fiction in a creative and engaging way to others. Based on research, ask students to share why they think Roald Dahl is a captivating storyteller.
- **3** Ask students to **write** a short (two- to three-paragraph) biography of Roald Dahl and create a bibliography of 10 to 12 of his children's books.
- ,Discuss as a class how Roald Dahl's 4 life might have influenced him as a storyteller. Distribute Worksheet D. Encourage students to use the sheet to write their author biographies.

GO ONLINE

Explore more of the Roald Dahl world on puffin.co.uk

Learn more about Roald Dahl's gloriumptious stories and characters at roalddahl.com.

NAME

DREAM BIG, INSPIRATION

DIRECTIONS: Answer the following questions about your dreams and goals on a separate sheet of paper. At the bottom of this page, write and draw one dream, then cut it out and place in your class Dream Jar.

1. List three dreams you have RIGHT NOW!

- 2. List one BiG dream you have for the future.
- **3.** Sophie and the BFG have dreams that they share with each other. Why is it important to have dreams?
- 4. Sophie and the BFG are friends who help each other achieve their dreams. How can friends and family help us in realizing our dreams?

Draw your dream and label it in the bubble below:

MY DREAM is:



DID YOU KNOW? Sophie was able to interact with objects in the BFG's cave because a large table was built with props that were the BFG's size.

THE BFG - EXCERPTS FROM ROALD DAHL'S NOVEL

WORKSHEET B



ON SOPHIE'S LIFE

he filthy old fizzwiggler!' shouted the BFG. 'That is the horridest thing I is hearing for years! You is making me sadder than ever!' All at once, a huge tear that would have filled a bucket rolled down one of the BFG's cheeks and fell with a splash on the floor. It made quite a puddle.

Sophie watched with astonishment. What a strange and moody creature this is, she thought. One moment he is telling me my head is full of squashed flies and the next moment his heart is melting for me because Mrs Clonkers locks us in the cellar.



'The thing that worries me,' Sophie said, 'is having to stay in this dreadful place for the rest of my life. The orphanage was pretty awful, but I wouldn't have been there for ever, would I?'

'All is my fault,' the BFG said. 'I is the one who kidsnatched you.' Yet another enormous tear welled from his eye and splashed on to the floor.

'Now I come to think of it, I won't actually be here all that long,' Sophie said.

'I is afraid you will,' the BFG said.

'No, I won't,' Sophie said. 'Those brutes out there are bound to catch me sooner or later and have me for tea.'

'I is never letting that happen,' the BFG said. ♦

INTRODUCING SOPHIE TO SNOZZCUMBERS

() ere is the repulsant snozzcumber!' cried the BFG, waving it about. 'I squoggle it! I mispise it! I dispunge it! But because I is refusing to gobble up human beans

like the other giants, I must spend my life guzzling up icky-poo snozzcumbers instead. If I don't, I will be nothing but skin and groans.'



'You mean skin and bones,' Sophie said.

'I know it is bones,' the BFG said. 'But please understand that I cannot be helping it if I sometimes is saying things a little squiggly. I is trying my very best all the time.' The Big Friendly Giant looked suddenly so forlorn that Sophie got quite upset.

'I'm sorry,' she said. 'I didn't mean to be rude.'

'There never was any schools to teach me talking in Giant Country,' the BFG said sadly.

9

6 'Do we really have to eat it?' Sophie said.

'You do unless you is wanting to become so thin you will be disappearing into a thick ear.'

'Into thin air,' Sophie said. 'A thick ear is something quite different.'

Once again that sad winsome look came into the BFG's eyes. 'Words,' he said, 'is oh such a twitch-tickling problem to me all my life. So you must simply try to be patient and stop squibbling. As I am telling you before, I know exactly what words I am wanting to say, but somehow or other they is always getting squiff-squiddled around.'

'That happens to everyone,' Sophie said.

'Not like it happens to me,' the BFG said. 'I is speaking the most terrible wigglish.'

'I think you speak beautifully,' Sophie said.

'You do?' cried the BFG, suddenly brightening. 'You really do?'

'Simply beautifully,' Sophie repeated.

'Well, that is the nicest present anybody is ever giving me in my whole life!' cried the BFG. 'Are you sure you is not twiddling my leg?'

'Of course not,' Sophie said. 'I just love the way you talk.' 'How wondercrump!' cried the BFG, still beaming. 'How whoopsey-splunkers! How absolutely squiffling! I is all of a stutter.' •

NAME

DREAM BIG, CHARACTERS

DiRECTIONS: Use the space below to draw your own Roald Dahl-inspired character sketch. List the traits and attributes of your character.



MY CHARACTER'S NAME is:

MY CHARACTER'S TRAITS AND ATTRIBUTES ARE:

DID YOU KNOW? The character of Sophie is played by newcomer Ruby Barnhill. **The BFG** is the 11-year-old's first feature film.



NAME		
MY AUTHOR BIOGRAPHY		
DiRECTIONS: When a writer publishes a book, that writer creates an author biography page, which contains a short biography of the writer and a sentence or two about the book he or she published. Imagine that you are a writer and your new book is about to be published! Fill in the blanks to create your own author biography.		
I am years old. I live in		
I became a writer because		
wrote because		
My favourite books are		
These books are important to me because		
I want to encourage my readers to		
My new book is about		
When I am not writing or reading, I love to		
If I could be a character in any book, I would be		
DID YOU KNOW? Roald Dahl created many of his most famous characters, such as Matilda, Willy Wonka and the BFG, all in the same place – his writing hut – a small, shed-like structure built in his yard. It housed a typewriter, a desk and items from friends, family and fans.		

OVR FAMILY DREAM JAR DIRECTIONS:

- Pour your first colour of paint into the jar and swirl gently (don't coat the entire inside). If paint seems too thick, loosen it with a couple of drops of water.
- Repeat Step #1 with additional colours. If needed, use a hairdryer to help move the paint around.
- Stand the jar upside down on a piece of newspaper and let the excess paint drip out.
- 4. Allow at least 24 hours for the jar to dry completely.
- 5. Write 'Dream Jar' on the outside of the jar with colourful glitter glue or craft paint.



SHARE T

Whenever any member of your family has a dream, encourage him or her to write it down and put it in the Dream Jar. Then, at the end of one month, read the dreams aloud with the whole family.

Show off your Dream Jar by posting a picture of it to social media with **#TheBFG**.

TIME REQUIRED:

About 30 minutes, plus 24 hours' drying time

PHOTO OF YOUR

DREAM JAR

MATERIALS:

- □ Large or medium jar
- Tempera paint in 3 to 4 different colours
- Craft paint or glitter glue
- □ 2 big bowls
- □ Sheets of newspaper
- □ Hairdryer (optional)

This summer the streets of London will be transformed by magical giant dream jars. It is believed that the dream jars themselves belong to the BFG who mislaid them during his night time wanderings, blowing dreams for the children of the world.

Follow **The BFG Dream Jar Trail** to help the friendly giant find his missing jars. Find out more information at: **www.visitlondon.com/bfg**



THE TALENTS OF TWO OF THE WORLD'S GREATEST STORYTELLERS – Roald Dahl and **Steven Spielberg** – finally unite to bring Roald Dahl's beloved novel **The BFG** to life. Directed by Spielberg, from a screenplay by Melissa Mathison, **The BFG** tells the imaginative story of a young girl and the Giant who introduces her to the wonders and perils of Giant Country.

ROALD DAHL 100 **GOBBLEFUNK QUIZ**

Roald Dahl is well known for his use of **inventive language** and the words he made up. We call it GOBBLEFUNK, after the BFG's instruction to Sophie: 'Don't gobblefunk around with words.' Test your knowledge of Gobblefunk with our phizz-whizzing quiz!

- If you feel _____, you are confused or puzzled. You feel as if your brain is reeling from a punch and is as muddled as a squiggly piece of doodling. What is the missing word?
 - A. extra-usual
 - **B.** mideous
 - C. biffsquiggled
- 2 What is the name of the green fizzy drink that the BFG and other giants drink instead of water?
 - A. frobscottle
 - **B.** langwitch
 - C. zozimus
- 3 What is Gobblefunk for 'a young human bean, not yet a grown-up'?
 - A. pigwinkle
 - **B.** natterbox
 - C. chiddler
- 4 What word did Roald Dahl invent to mean 'cheerful'? For example, the BFG says 'a few gollops of frobscottle is always again.'
 - making me
 - A. hopscotchy **B.** cockles

 - C. catasterous

LESSON IDEA!

- 5 What is being described here? 'A knobbly vegetable like an enormous cucumber with black-and-white stripes that grows in Giant Country. They taste disgusting but they are all the BFG has to eat, as he refuses to hunt human beans like other giants.'
 - A. snozzcumber
 - **B.** nibbleswicke
 - C. puddlenut
- 6 What are the people called that work in Willy Wonka's chocolate factory in exchange for chocolate? They love music and dancing and often make up songs to sing.
 - A. Nishnobblers
 - **B.** Oompa-Loompas
 - C. Plushnuggets
- 7 Which Gobblefunk word means 'delicious' or 'very tasty'?
 - A. luctuous
 - B. uckyslush
 - C. delumptious
- 8 A _____ is a sea-creature like an octopus, but with four tentacles rather than eight. All of its tentacles are needed to make Wonka-Vite. What is the missing creature called?
 - A. poddle
 - **B.** guadropus
 - C. bobolink


WANT TO FIND OUT MORE? Look up more fantabulous definitions in the Oxford Roald Dahl Dictionary! This is an extra-usual dictionary that will inspire a lifelong love of **reading**, writing and **languages**. Brought to you by the children's dictionary experts at Oxford University Press.

Can you make up your own GOBBLEFUNK WORD just like Roald Dahl did? Ask your class to stitch bits and pieces of their favourite words together to create new and magical meanings. Can they come up with a story featuring their word?

www.oxfordchildrens.co.uk/dictionaries



Tell the world about your PHIZZ-WHIZZING **ROALD DAHL 100 party using:** S#RoaldDahl100 @Roald Dahl











Alphabetical order – Gungswizzled up

Hurry! Miss Trunchbull is coming and these words are all muddled up; can you help to put them right before she finds out?

1. Put the words into alphabetical order (just like in a dictionary). Remember, if there are two words that begin with the same letter you need to look at the second letter and so on.

a)	quogwinkle,	question, quelchy,	quicksy			
b)		rs, gushing, gurgli				
c)		isgustable, disgust	erous, disgustive			
d)	fizzwinkel, fiz	zzlecrump, fizzwig	gler, fizzy			
e)	jumpsy, jump	oel, jumped, jumps				
2. W	rite down your		for each of the w	vords below:		
a)	-	-	c) fizzwiggler	d) grobswitcher	e) jumpel	
d)						
e)						

3. Choose a set of words from above (question 1) and write a sentence or paragraph using all the words.

e.g.: gunghummers, gungswizzled, gushing, gurgling

Maya had just finished her homework when Connor's lemonade gushed and gurgled all over it! 'Gunghummers!' cried Maya in surprise. 'Never mind it was all gungswizzled anyway,' she sighed.



Find it in the *Oxford Roald Dahl Dictionary* - all the words are in alphabetical order and have interesting or funny definitions.



Homophones – Don't be Biffsquiggled!

It's easy to get biffsquiggled when words sound similar. Words like these are called homophones. When you are reading, it is the rest of the sentence – the context – which gives you a clue as to what the word means. Have a look at some homophones Roald Dahl used in his stories.

1. Draw lines to match the homophones. One has been done for you.




2. Look at these quotes from the *Oxford Roald Dahl Dictionary*. Write down what each homophone (in bold writing and underlined) means in these contexts.

- a) "A strong <u>current</u> and a high wind had carried the peach so quickly away from shore that already the land was out of sight." (From *James and the Giant Peach*)
- b) "It always goes wrong when we come to the <u>dessert</u>," sighed Mr Wonka. "It's the blueberry pie."
 (From Charlie and the Chocolate Factory)
- c) "Oh, you horrid greedy grumptious brute!" cried Humpy-Rumpy. (From *The Enormous Crocodile*)
- d) "Didn't I tell you not to interrupt? This show's an absolute <u>whiz-banger</u>!" (From *Charlie and the Chocolate Factory*)

3. The BFG sometimes gets homophones muddled up...

"Human beans from Jersey is tasting of cardigans," the Giant said. "You mean jerseys," Sophie said. (From The BFG)

Write a funny conversation between Sophie and the Giant, where the Giant has used the wrong homophone.



Find further examples of homophones and confusing words in the *Oxford Roald Dahl Dictionary*.



Prefixes and suffixes – Gobblefunking with words

Suffixes are groups of letters that can be added to the end of words to make another word.

Examples include: -wise -cious/-tious -ful -ment -able -less

1. Circle the suffixes in these words:

glumptious	scrumdiddlyumptious	jarful	gloriumptious	disgustable
babblemer	t maggotwise		ladderless	


2. Roald Dahl often created words to use in his stories. Make up some of your very own words by changing the suffixes in the words below. Write the new word on the line.

deli <u>cious</u> :	horri <u>ble</u> :	love ly :
taste ful:	disgust <u>ing</u> :	yumm y :
fizz <u>ing</u> :	revolt <u>ing</u> :	gigant <u>ic</u> :

3. Design your own sweet that could be made in Mr. Wonka's Chocolate Factory.

- a) Draw a picture of the sweet below.
- b) Label the picture using adjectives you have created.

c) Write a delightfully, detailed description of your sweet.

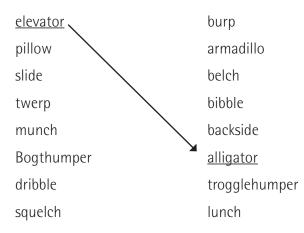


Find more examples of how Roald Dahl gobblefunked with words in the *Oxford Roald Dahl Dictionary*.



Ringbelling Rhymes

1. Match the words that rhyme (one has been done for you to get you started!)




2. Matilda loved writing limericks (a type of funny rhyme).

"An epicure dining at Crewe, Found a rather large mouse in his stew, Cried the waiter, "Don't shout And wave it about, Or the rest will be wanting one too." (From *Matilda*)

Write your own limerick....

• A limerick has 5 lines Lines 1, 2 and 5 rhyme and have the same number of syllables Lines 3 and 4 rhyme and have the same number of syllables



Look out for all the examples of Ringbelling Rhymes in the *Oxford Roald Dahl Dictionary* that you can use in your writing!



Spoonerisms and Squiggly words!

Spoonerism and malapropism are two fun ways to play around with words and add humour to your creative writing.

Spoonerism: swapping the first letters of words in a phrase.

Can you work out the original words of these spoonerisms?

'Jipping and skumping' from The BFG

'catasterous disastrophe' from The BFG

Malapropism: using a made-up word that rhymes with, or sounds like, the original word. Can you work out the original words of these malapropisms?

'bellypopper' from The BFG	'scrambled dregs' from The BFG
a) Have a go at creating some of your own spoonerisms:	Get squiggling some malapropisms for these words:
strawberries and cream	chocolate
rat's tails	frogs legs
nail varnish	shampoo

Using spoonerisms and malapropisms write a recipe for one of the following:

- a) a new Wonka sweet for the Wonka chocolate factory
- b) a delayed action mouse-maker formula for The Grand High Witch
- c) a marvellous medicine for George's Grandma



Look up more examples of spoonerisms and malapropisms in the *Oxford Roald Dahl Dictionary.*



© Oxford Roald Dahl Dictionary 2016 All rights reserved. Illustrations © Quentin Blake

Synonyms – Sparky synonyms

Synonyms are words that mean the same or similar. For example, synonyms of the word **big** include *gigantuous*, *great*, *huge* and *squackling*. You can look up the word **big** in the *Oxford Roald Dahl Dictionary* for some more synonyms.

Synonyms can tell you more about how something happened. For example, *stumbled* and *hobbled* are words that mean *walked* but they also tell you *how* the person walked.

1. Complete the table below by organizing all the words below that mean 'eat' in the right columns. Turn to p.73 of the *Oxford Roald Dahl Dictionary* to see Augustus Gloop eating greedily.

devour, chomp, slurp, munch, gulp, guzzle, nibble, taste, pick at, crunch, gnash, gorge, peck, gobble, wolf down, snap

noisily	in small amounts
	oisily

2. Complete the table below by organizing all the words below that mean 'say' in the right columns.

babble, cry, growl, boom, scream, shriek, yell, mumble, gasp, bellow, roar, snarl, bark, squeal, whisper, croak

loudly	angrily	quietly	in surprise	

3. Change the bold word in these sentences to make the meaning clear.

- a) Noisily, the titchy girl **ate** an enormous ice-cream.
- b) "Go away!" said the terrifying giant, angrily.
- c) Cautiously, the little boy **walked** across the road.



Use the Sparky Synonyms in the *Oxford Roald Dahl Dictionary* to help you find interesting words.



Snitchy Challenge Answers

Gungswizzled Up!

- 1. a) quelchy, question, quicksy, quogwrinkle
 - b) gunghummers, gungswizzled, gurgling, gushing
 - c) disgustable, disgusterous, disgusting, disgustive
 - d) fizzlecrump, fizzwiggler, fizzwinkel, fizzy

Homophones - Don't be Biffsquiggled

 allowed – aloud jersey – jerseys sloshbuckling – buckswashling daddle – dawdle dessert – desert grizzly – grisly current – currant Whangdoodle – Wangdoodle whiz-banger – whizzpopper grumptious – glumptious


2.

a) current – A current is an amount of water, air or electricity that is moving in one direction.

b) dessert – A dessert is a sweet dish that you eat at the end of a meal (or earlier if you can't wait that long).

c) grumptious – Someone who is grumptious is grumpy and bad-tempered.

d) whiz-banger – A whiz-banger is something that you really enjoy, like your favourite book or television programme.





Prefixes and suffixes - Gobblefunking with Words

1. delump<u>tious</u>, glump<u>tious</u>, scrumdiddlyump<u>tious</u>, delunc<u>tious</u>, gloriump<u>tious</u>, disgust<u>able</u>, babble<u>ment</u>

Ringbelling Rhymes

 elevator – alligator pillow – armadillo slide – backside twerp – burp munch – lunch bogthumper – trogglehumper dribble – bibble squelch – belch

Spoonerisms and Squiggly Words

1. a) skipping and jumping disastrous catastrophe

b) helicopter scrambled eggs


Sparky	<u>Synonyms</u>
- /	

quickly	noisily	small amounts
devour gulp gorge gobble wolf down guzzle	chomp slurp munch crunch gnash snap	nibble taste pick at peck

2.

4


loudly	angrily	quietly	in surprise
boom	growl	whisper	cry
yell	roar	mumble	scream
bellow	snarl	croak	shriek
	bark	babble	gasp
			squeal

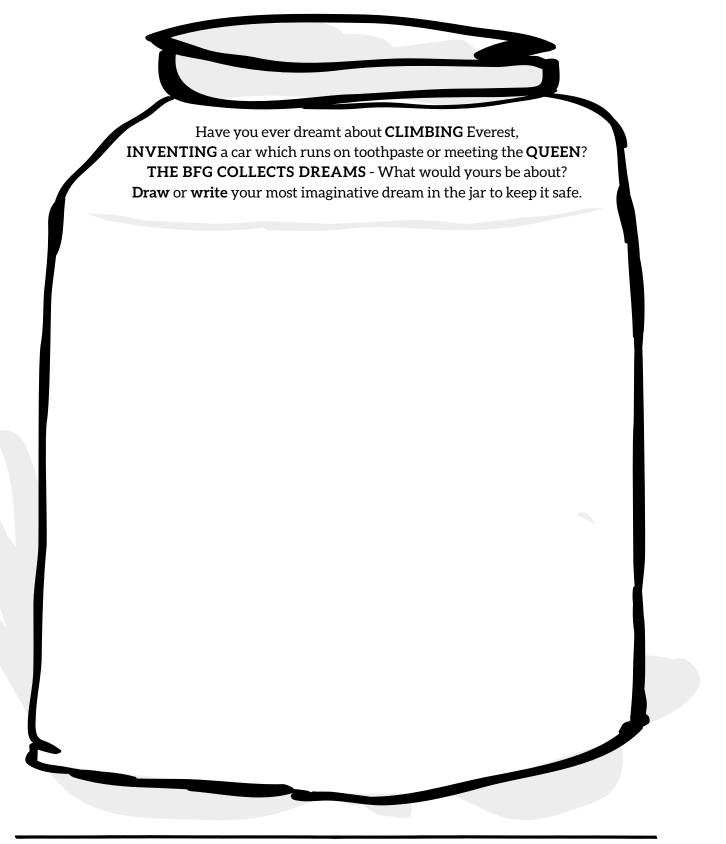






DREAM JAR











GIANT COLOUR IN!












COLOUR IN THE BFG










From the human beans that created E.T. and the author of "Charlie and the Chocolate Factory" and "Matilda"

THE



Roald Datie

A MISCHIEVOUS and INVENTIVE theatrical school's event for 7 - 10 year olds



Real Dati Contraction and the second second

Did you know that in **2016** the whole world is celebrating **Roald Dahl's centenary (that's 100 years!)**. Join in the gloriumptious-fun with the official school's event Roald Dahl and the Imagination Seekers! Especially made for 7-10 year olds, it develops both creative and literacy skills through performance, games and creative play, while exploring Roald Dahl's extraordinary stories, including **Charlie and the Chocolate Factory**, **The BFG** and **The Twits** along the way.

This half day event includes a 10-15 minute assembly for the whole school and a one hour interactive show for up to three classes (30 children per class).

ABOUT THE SHOW


All around the world Roald Dahl's words are disappearing, not only from books but children's minds too! Now only a secret organisation known as the ancient guild of tale tenders can save the stories – and they need your school's help ...

Find out more and book visit at www.imagination-seekers.co.uk C Schools | Inspiring you to share stories

BOOK early and get a classset of *Roald Dah Quiz books* for your school



Have YOU ever HEARD A DREAM? NO! Then you need D.I.Y Giant Ears





READ IT before you SEE IT ... you've got until JULY 22ND!

RºALD DAHL 100

Are you ready for a year of fantastic festivities to celebrate 100 YEARS since Roald Dahl's birth? It's going to be more giant than James's peach, more enormous than a crocodile and more marvellous than George's medicine!

Make sure you are part of the fun by getting your school to hold an AMAZING BIRTHDAY PARTY for Roald Dahl Day on 13th September! FREE! Register for your party pack now at www.roalddahl.com/roalddahl100





OXFORD ROALD DAHL DICTIONARY

SCRUMDIDDLYUMPTIOUS

Scrumdiddlyumptious food is utterly delicious. Everything that Willy Wonka invents is scrumdiddlyumptious.

1 the

BIFFSQUIGGLED

When you are biffsquiggled, you feel as if your brain is reeling from a punch and is as muddled as a squiggly piece of doodling.

HUMPLECRIMP

The humplecrimp is an animal that is very common in Giant Country, but which no human bean has ever seen

SNOZZCUMBER

A knobbly vegetable like an enormous cucumber with black and white stripes which grows in Giant Country.



ons © Quentin Blake



STEVEN

SPIELBERG


ROALD DAHL^S Marvellous

FREE D.I.Y

RS!

www.roalddahl.com/roalddahl100









Celebrate R^OALD DAHL DAY

on 13 September!

Celebrating 100 YEARS ^{of the} World's No 1. storyteller.

www.roalddahl.com/roalddahl100



ROALD DAHL 100 WHO'S WHO?

Who finds Willy Wonka's golden ticket?
Whose name is 'TORTOISE' backwards?
Who HIDES a MOUSE in a SWEET JAR?
Who tricks their headmistress Miss Trunchbull?

WHO COLLECTS DREAMS?

Who makes friends with GIGANTIC INSECTS?

Who are the HORRID COUPLE who like playing tricks?

Who has a BUSHY TAIL?

Who makes a MAGICAL MIX for his GRANNY?

Who has square TOES and BLUE SPIT?



ROAT

www.roalddahl.com | #RoaldDahl100

